

Low Drop output Voltage Regulator

Descriptions

• Three Terminal Positive Low Dropout Voltage Regulator

Features

- Low Standby Current Consumption (500 / Typ.)
- Maximum Output Current (150 mA Max.)
- Less I/O voltage Difference (0.7V Max.)

Ordering Information

Type NO.	Marking	Package Code
S78DL05	S78DL05	TO-92

Outline Dimensions unit: mm 4.40~4.80 ■Functional Block Diagram 0 Input 0.50 Max. Short Current Protection $13.50 \sim 14.50$ 0 Over Voltage Protection Over Heat Protection Output GND 0 1.27 Typ. 1.27 Typ. 1 2 3 3.40~3.60 **PIN Connections** 1. Output 2. GND 3. Input

KSI-9010-001

Maximum ratings

Ta=25°C

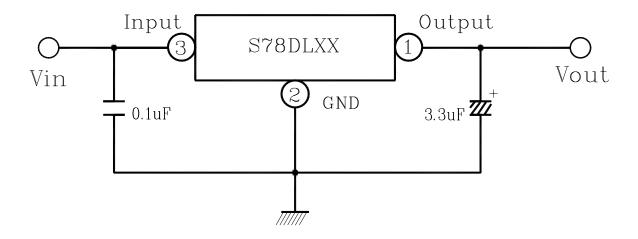
Characteristic	Symbol	Ratings	Unit	
Operating Input voltage	V _{IN}	20	V	
Power Dissipation	P_{D}	625	mW	
Operating Temperature Range	T_{OPR}	-40~+85	°C	
Junction Temperature	T _j	150	°C	
Storage Temperature Range	T_{stg}	-55~150	°C	
Lead Temperature Time	T _{sol}	260 (10 Sec)	°C	

Electrical Characteristics

(* V_{IN} =10V, I_{OUT} =10 mA, T_j =25°C)

Characteristic	Symbol	Test Condition	Min.	Тур.	Max.	Unit
Output voltage	V _{OUT}	V_{IN} =5.35V~20V , Ta=-40~85°C	4.8	5	5.2	V
Voltage Regulation	∆ V _{OUT} (1)	$V_{IN}=6V\sim16V$	-	10	30	mV
Load Regulation	∆ V _{OUT} (2)	I _{OUT} =10~100mA	-	12	50	mV
Quiescent Current	I _{cc}	$I_{OUT} \le 10 \text{mA}$, $V_{IN} = 6 \text{V} \sim 20 \text{V}$	-	0.5	1	mA
Dropout Voltage	V_{DROP}	I _{OUT} =50mA	-	0.3	0.5	V
		I _{OUT} =100mA	-	0.5	0.7	

■Test circuit



KSI-9010-001 2

Electrical Characteristic Curves

Fig. 1. Vin - Vout

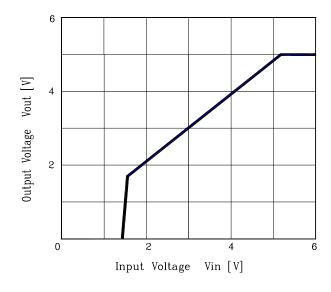


Fig. 2 | Vout - Vin | - I_C

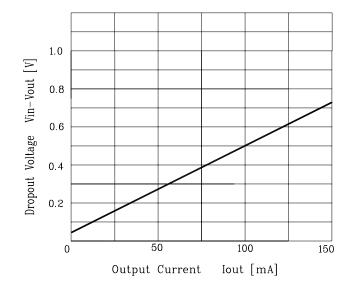


Fig. 3. Pd - Ta

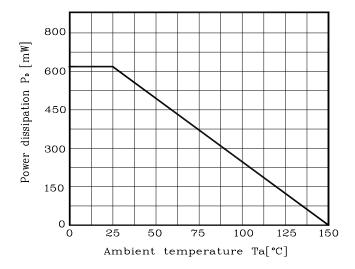
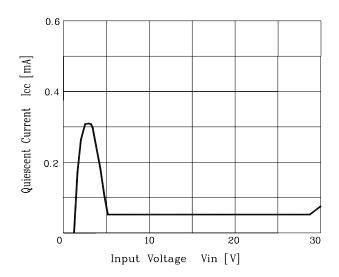


Fig. 4. Icc - Vout



KSI-9010-001 3

The AUK Corp. products are intended for the use as components in general electronic equipment (Office and communication equipment, measuring equipment, home appliance, etc.).

Please make sure that you consult with us before you use these AUK Corp. products in equipments which require high quality and / or reliability, and in equipments which could have major impact to the welfare of human life(atomic energy control, airplane, spaceship, transportation, combustion control, all types of safety device, etc.). AUK Corp. cannot accept liability to any damage which may occur in case these AUK Corp. products were used in the mentioned equipments without prior consultation with AUK Corp..

Specifications mentioned in this publication are subject to change without notice.

KSI-9010-001 4